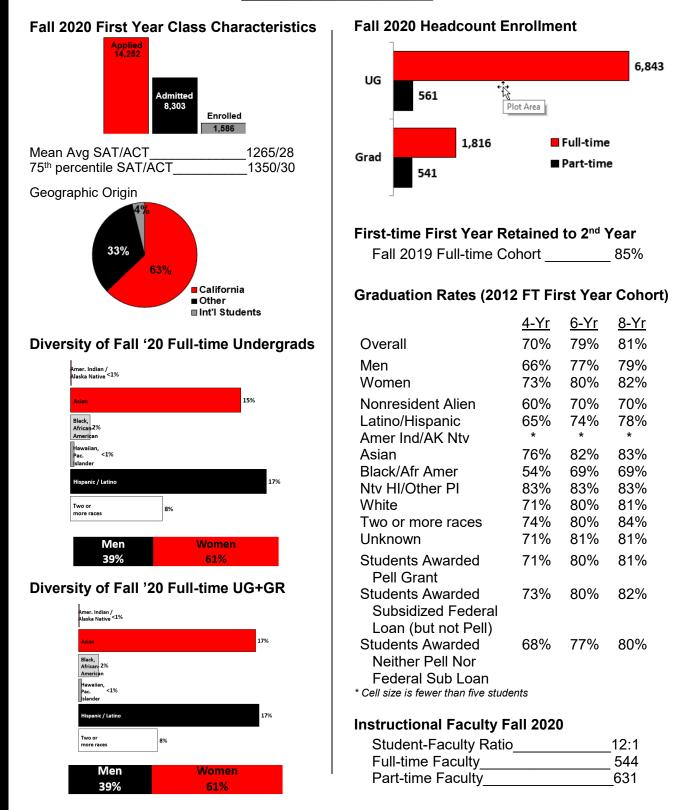
Chapman University Orange, California 92866

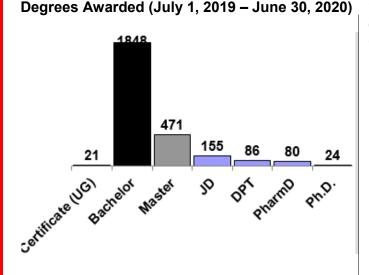


University Profile



One University Drive • 714-997-6815 • www.chapman.edu

Recent Graduates



Degrees in Key Areas (2019-20)

Business Administration (BS)	474
Communication Studies (BA)	96
English (BA, MA)	29
Film Production (BFA, MFA)	94
Law (JD, LLM)	175
Physical Therapy (DPT)	86
Psychology (BA, MA)	155

Characteristics of Degree Recipients 2019-20

	<u>UG</u>	<u>Master</u>	<u>Doctoral</u>
Men	37%	33%	41%
Women	63%	67%	59%
Unknown	N/A	N/A	N/A
Nonresident Alien	4%	16%	3%
Hispanic/Latino	16%	19%	14%
Amer Ind/AK Ntv	<1%	<1%	<1%
Asian	11%	13%	32%
Black/Afr Amer	1%	2%	2%
Ntv HI/Other PI	<1%	0%	0%
White	55%	41%	36%
Two or more races	7%	7%	6%
Unknown	5%	2%	7%

% of 2018-19 UG degree recipients found enrolled at a 4-year institution within one year of graduation:

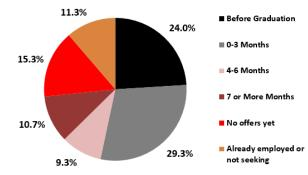
14.9%

Sampling of Institutions at Which They Were Found to be Enrolled:

Carnegie Mellon University **Clemson University** Columbia University CUNY John Jay College of Criminal Justice Duke University George Washington University Georgetown University Law Georgia Institute of Technology Harvard Graduate School of Education Johns Hopkins University Keck Graduate institute Loyola Law School Loyola Marymount University New York University Northwestern University Pepperdine University Stanford University **Teachers College Columbia University** UC Berkeley, Hasting College of Law, Irvine, Los Angeles, and Santa Barbara University of Southern California Vanderbilt University

Source: National Student Clearinghouse

Time Elapsed From Graduation to Acceptance of Full-time Employment (2018-19 Undergraduate Degree Recipients)

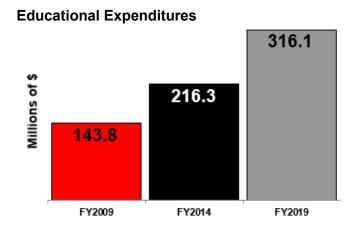


Sampling of Employers:

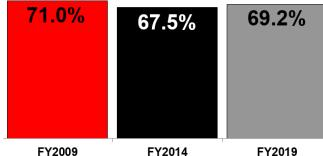
Beyond Meat CA Governor's Office Cedars-Sinai Deloitte Goldman Sachs Miami Dolphins National Inst. of Health NBC Universal Northrup Grumman Sony Pictures The Jim Henson Co. The Walt Disney Co. TMZ US District Court, D.C.

Source: IRADS Alumni Survey

Financial Information



Instruction and Academic Support Expenses as Percent of Total Educational Expenses



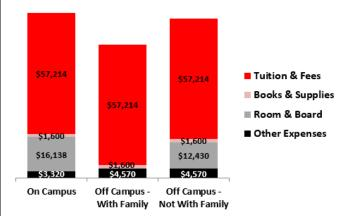
University Endowment (End of Fiscal Year) 406.3 273.8 134.9

FY2014

FY2019

FY2009

Estimated Costs of Attendance (2020-21 Undergraduates)



Fall 2019 Full-Time First-Time Frosh Awarded Financial Aid by Type:

Any Grant	85%
Federal Grants	72%
Pell Grants	18%
Other Fed Grants	69%
State/Local Grants	15%
Institutional Grants	85%
Any Loans	58%
Federal Loans	57%
Other Loans	4%
Average grant amount	\$30,007
Average loan amount	\$7,049

Total Annual Grant Aid Awarded to all Undergraduate Students (2019-20): \$161,422,262

Total Undergraduate Students Awarded Pell Grant (2019-20): 19%

About Chapman

Provide Rai Densyl

Located in the city of Orange, Chapman is one of the oldest, most prestigious private universities in California and is the largest independent university in Orange County. Founded in 1861, Chapman University is recognized for its liberal arts core, distinguished faculty, innovative programs, and personalized attention to students. The mission of Chapman University is to provide a personalized education of distinction that leads to inquiring, ethical and productive lives as global citizens.

Prepared by Institutional Research and Decision Support (IRADS)